

Adding Pages to EasySocial Community Network

Presentation based on Joomla 3, EasySocial v1.0.7, SobiPro 1.1 and XTDir 5.0.6

2013-11-13

#### **XTDir Pages for EasySocial**



# In this presentation, we are going to show how you can add Pages, based on SobiPro, to your Joomla! / EasySocial community network.

**About EasySocial**, It's everything you need to start a social network in Joomla. EasySocial is best for enterprises and intranets.

About SobiPro, SobiPro is a powerful directory component for Joomla!

http://www.extly.com/xtdir-adding-pages-to-easysocial-community-network.html





In a social network, **Pages** build a closer relationship between the users and their audience.

**Pages** provide tools for business, brands or organizations.

#### Prerequisites



#### Prerequisites

- XTDir for EasySocial 5.0.6, or superior
- EasySocial 1.0.7, or superior
- SobiPro 1.1, or superior (recommended)
- SobiPro 1.0.8 is supported
- Joomla 2.5 / 3.1 / 3.2, or superior
- MySQL 5.5, or superior (recommended)
- PHP 5.3, or superior

**About EasySocial v1.0.6, or below**, please copy this <u>default.php</u> into administrator/components/com\_easysocial/themes/default/forms, to enable Apps configuration custom fields.

### **XTDir Pages for EasySocial**



**XTDir** is a single component, with a set of modules and plugins, to add the most frequently requested EasySocial and SobiPro features. All configuration and management tasks are performed in a single administrative center.

- **My SobiPro Entries,** an EasySocial app and a Joomla! module, to show SobiPro entries associated with an EasySocial user profile.
- User Profile for SobiPro, a SobiPro read-only field to show EasySocial user profile in associated SobiPro entries.
- **SobiPro Activity Stream for EasySocial**, a SobiPro App to push activities to the community wall stream (including reviews).
- **Extended Search Modules**, modules to master the art of catalog search. Support for cookie form saving.
- Categories of SobiPro Module, a module with 6-Layouts to navigate your catalog categories
- Search in Categories, Search in Selected Section Modules, and Search Plugin(+) Plus, to fill all search possibilities.
- **CategoriesFilterApp**, a SobiPro App to show a chained categories control and support empty keyword search in SobiPro.

Product Page: <u>http://www.extly.com/easysocial-extensions.html</u> Support: <u>http://support.extly.com</u> Community Forum Support: <u>http://www.extly.com/forum/index.html</u>

#### **XTDir Pages for EasySocial**



## This presentation is focused in the social network and directory customization:

- **My SobiPro Entries,** an EasySocial app and a Joomla! module, to show SobiPro entries associated with an EasySocial user profile.
- User Profile for SobiPro, a SobiPro read-only field to show EasySocial user profile in associated SobiPro entries.
- **SobiPro Activity Stream for EasySocial**, a SobiPro App to push activities to the community wall stream (including reviews).

The objective is to implement:

- Community notifications of directory activity,
- Pages access from User Profiles, and
- User Profile access from directory Pages

To configure the rest of XTDir's apps, modules, and plugins:

http://www.extly.com/guides-faq/75-extensions-for-sobipro-documentation/xtdir-for-sobipro.html http://www.extly.com/xtdir-building-an-advertising-catalog-for-joomla.html





#### Download and install XTDir for EasySocial

			🔀 Joomla!	Extension Manager: Install	
🔀 Joomla!'	Extension Mana	ger: Install	Options Help		
Options @ Help			Message Installing component was suc	ccessful.	
Install Update	Upload Package File	Install from Directory Install from URL	Install	XTDir - Extension Directory for SobiPro	
Manage Discover	Upload Package	File	Update Manage	Welcome to XTDir!	5
Database Warnings	Package File	Browse.	Discover	Extended Directory for SobiPro!	
Install languages	T ackaye The	DIOM3C.	Database	Please, visit the Control Panel to configure.	
		Upload & Install	Warnings Install languages	Tutorial: XTDir for SobiPro - How to extend your director	ory
				XTDir for SobiPro - How to extend your directory - Online Web Presentation	
				Adobe PDF   Microsoft PowerPoint PPTX	
				these another as two followers. James . Data if a const-	



#### **Updates**



#### 1. XTDir updates are installed in the same way

Options Of He	lp		
Install Update	Upload Package File	Install from Directory Install from URL	
Manage Discover Database	Upload Package	File	
Database Warnings Install languages	Package File		Browse.

## 2. Remember to also update SobiPro Apps with the Update button.

"Update" buttons in	Business Pages Configuration								
XTDir / Business Pages	XTDir-SobiPro Applications for EasySoci	ATDir-SobiPro MyEntries for EasySocial App							
	Required App Status Update	Installed	Required App Status	Update 📽 Installed					
	SobiPro to EasySocial Activity Stream Ap	)							
	Required App Status Update C	Installed							

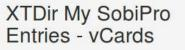
#### **My SobiPro Entries**



My SobiPro Entries module, it's installed in the list of modules.

It can be configured in the Module Manager to a position with several control parameters.

🗹 Save 🔷 S	ave & Close + Save & New Ch Save as Copy OClose Hel
Details Options Menu /	Assignment
Basic Options	
User Mode	<ul> <li>Current user</li> <li>Current JomSocial profile</li> </ul>
Sections	Business Directory (1) × Select some options
Image Field (only vCard)	field_company_logo
Description Field (only vCard)	field_short_description
Limit	10



#### kailey.ca

Mobile Computing, Communications

Vivamus est leo, tempor at dictum in, pellentesque molestie velit. Sed lacinia, quam non malesuada porttitor, ante arcu



ornare magna, vel lacinia nibh veli ...

#### Lena's Company Graphics, Multimedia, Open Source

AutoTweetNG - Enhance your social media management! More updates in the Short Description. :-)



#### shyann.name

Computers and Internet, Health

Morbi ornare porta eleifend. Praesent auctor urna eget nulla bibendum vestibulum. Phasellus eros est, adipiscing eu cursus fermentum, lacinia interdum feli...



#### vcard layout

#### SobiPro & EasySocial Apps



All native SobiPro or EasySocial Apps can be installed right from XTDir / Business Pages.

XTDir for E	asySo	cial: Business Pag	es Configu	ration	et New	Edit	Publish Unpublish	Del			
ð		G	Entries Explorer	Business	Pages 🗲 C	onfiguration •	Control Pa	anel			
Business Pages	Configu	iration									
No. 10.111 (1.111) (1.111) (1.111) (1.111)		for EasySocial integra									
EasySocial Profile for S	obiPro Fie	ld	🛓 XTD	ir-SobiPro MyE	ntries for Easy	Social App					
Required App Status	Install	NOT INSTALLED	Re	equired App State	us Install NOT INSTALLED						
▲ SobiPro to EasySocial	Activity St	ream App	$\land$								
Required App Status	Install	NOT INSTALLED		$\checkmark$							
			biPro Applica		sySocial int	egration	📩 XTDir-Sobil	Pro MyEntr	ies for Easy	Social App	
		Require	ed App Status	Install succ	ess: New field '>	TDir Easy	Required	App Status	Install	success: G	areat! The applic
		🛓 SobiPro	to EasySocial Ac	tivity Stream Ap	p						
		Require	ed App Status	Install succe	ess: New applic	ation 'XTE					

#### SobiPro & EasySocial Apps



Remember to enable SobiPro Apps at section level, and check EasySocial configuration.

Application	ns				h Sections	<ul> <li>Menu </li> </ul>						
Sigsiu.NET	Applic	ation "XTDir SobiPro to EasySocial Activity Strea	×									
directory extension	You c	an activate or deactivate here applications listed	below for the 'B	usiness Directory' se	ction.							
Categories	State	Application Name	Туре	Id	Version	Author						
onfiguration	~	Offline Payment	payment	bank_transfer	1.1	Sigsiu.NET GmbH						
ields Manager	~	PayPal	payment	paypal	1.1	Sigsiu.NET GmbH						
General Configuration	~	Review and Rating	application	EasySo	cial					$\bigcirc$	0	
XTDir-EasySocial Stream	~	Notifications	application	EasySocial v1.0.6	orar					Publish	Unpublish	Uninstall
Notifications		XTDir SobiPro to EasySocial Activity Stream	application	Dashboard								
Configure				<li>ố) Settings</li>		Applicatio	ns					
Section Cr				Q Users			ave been installed in the system would be					
				Themes		listed here.						
				& Languages	ſ							
				Profiles		Search : - Select Type	<u>२</u> 🛛	Filter by : - Se	lect State		20	•
				Albums								
				Privacy	$\mathcal{N}$	Title		Status	Туре	Group	Created	ID •
				6		Author: Extly.com • Ver	s for SobiPro - MyEntries sion: 5.0.6	0	Application	user	2013-11-14 21:39:53	
				Badges		URL Author: Stack Ideas Sd	n Bhd • Version: 1.0.0	•	Fields	user	2013-11-14 21:44:54	
				Applications		Textbox Author: Stack Ideas Sd	n Bhd • Version: 1.0.0	0	Fields	user	2013-11-14	

### **My SobiPro Entries**



lena

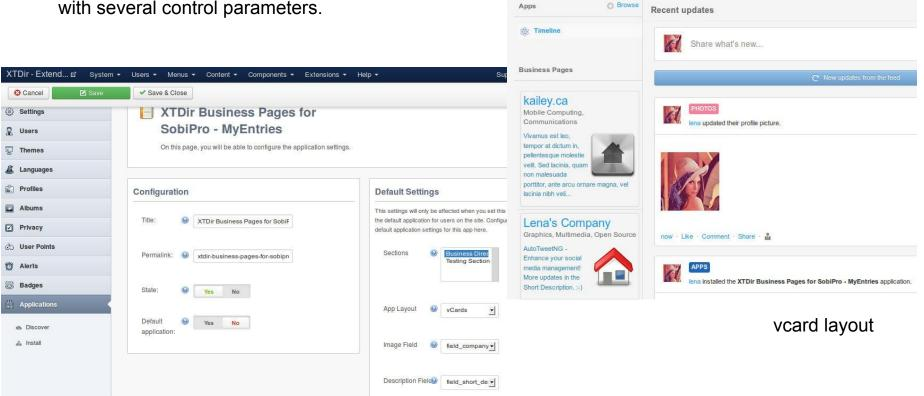
More Info

0 Friends - 0 Followers - 0 Achievements

NIP GRITAI PERSONAL

**My SobiPro Entries app,** it's installed in EasySocial's list of apps.

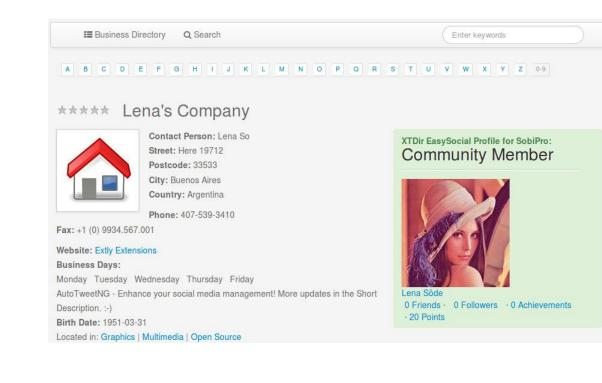
• It can be enabled in the App Manager with several control parameters.





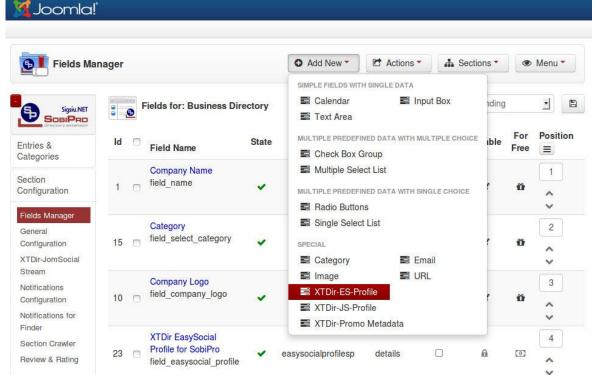
**User Profile for SobiPro** is a SobiPro read-only field to show EasySocial user profile in associated SobiPro entries.

- It can be visually customized according your template.
- It's managed as a SobiPro field.





To configure the **User Profile for SobiPro,** the field must be added to the entry structure.





	o	Field Parameters		
SobiPro'	asySocial Profile for	Enabled	O Disabled O Enabled	
General Field Settings Er	ntry View Field Settings	Available in	Details View	
Enabled	Yes No	CSS Class	spField spExtlyComr	
		Administrative Field	No ○ Yes	
Label	XTDir EasySocial Profile for Sobi	Is Required	No ○ Yes	
Alias	field_easysocial_profile	Is Editable	So ○ Yes	
Suffix		Show Label		
		Edit Limits	0 Payment	
Unique Data	Yes No		For Fr	ee 🔿 No 🍥 Yes
		Version	12 Field F	ee 0,00 €
CSS Class	spField spExtlyCommur	Field Type	Entry Filter	
Show in Admin List	Yes No		Special XTDir	ned entries Yes -
Notices				



User Profile for SobiPro is shown by default with a simple style.

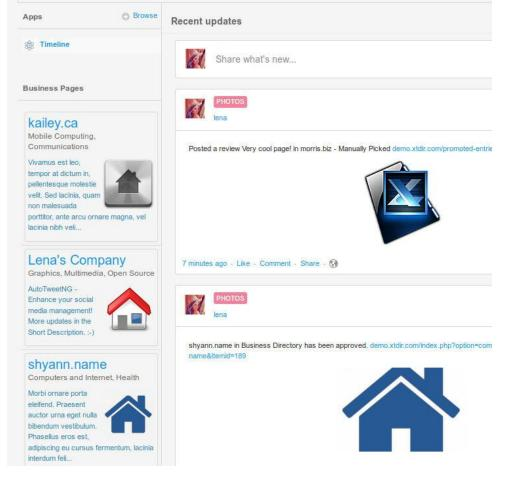
Sample CSS styling template customization:

```
.spExtlyCommunity {
    float: right;
    width: 300px; background-color: #DFF0D8;
    border-color: #D6E9C6;
    color: #468847; border-radius: 4px 4px 4px 4px;
    padding: 8px 35px 8px 14px;
    text-shadow: 0 1px 0 rgba(255, 255, 255, 0.5);
}
.spExtlyCommunity .groups, .spExtlyCommunity .photos, .spExtlyCommunity .
videos, .spExtlyCommunity .events, .field_business_days li {
        display: inline-block;
        margin-right: 8px;
}
```

### SP Activity Stream for EasySocial

**SobiPro Activity Stream for EasySocial** is a native SobiPro App to publish directory activities to the community wall stream (including reviews).

In this way, all community members can check what's going on in Pages.



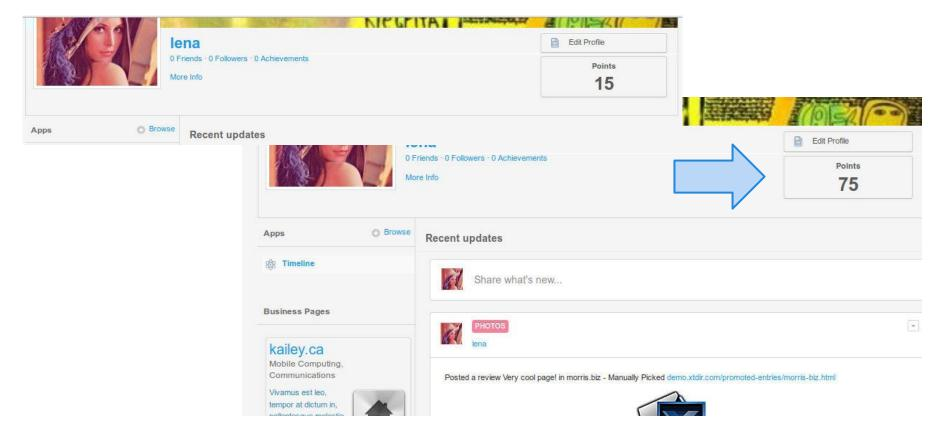


SobiPro Activity Stream for EasySocial, enable and configure the App at section level.

🔀 Joomla!						
XTDir-Eas	ySocial Triggers			🚠 Se		
	Message Event	State	Description	Mg Joomla!		
Entries & Categories	Entry Actions New entry to EasySocial	~	Message to an a	Message to an auth	hor after a new entry	✓ Save ▼
Section Configuration	Entry update to EasySocial	*	Message to an a	Stream/Wall Post		
Fields Manager General Configuration	Entry approved to EasySocial Entry published to EasySocial	~	Message to an a	State Subject (informational)	Enabled Submission in {section.name}	
XTDir-EasySocial Stream	Reviews			Image Field	field_company_logo	
Notifications Configuration Notifications for Finder	New review, post in the author profile New approved review, post in the author profile	*	Post in the revie Post in the appro- been approved.	Message Content	Image: Construction of the second	



With the built-in points system in **EasySocial**, your site can utilize the points system by generating points for a user when they perform specific actions. It is a great way to generate interaction from users since they will be able to achieve points. **XTDir** is integrated and raising specific events.



More info: http://docs.stackideas.com/developers/points/points

## SP Activity Stream for EasySocial

To configure the **User Points**, you must copy the rules file into a directory, and re-scan for new rules, or upload the rules definition in EasySocial:

- 1. Copy from <u>easysocial\_rule.points</u> from media/com\_xtdir/rules to /administrator/components/com\_xtdir.
- 2. Re-scan in EasySocial / User Points, or just upload the file.

Settings		Points							
🙎 Users		You may install new are distributed to yo			age the way	/ points			
E Themes		are distributed to yo	ul users ne	10.					
🔓 Languages									
Profiles		arch :			۹ 🕲	Filter by :	com_xtdir	<u> </u>	
Albums		- Select State	1					20	1
Privacy		Title	Status	Points		Ex	tension	Created	ID
🖚 User Points		New approved review							
<ul> <li>Discover</li> </ul>	0	Give points when New approved review.		11	COM_XT	_EXTENSION_COM_XTDIR	2013-11-15 00:04:44	4	
🚓 Install	0	New review ive points when New review.		7	COM_XTDIR_POINTS_EXTENSION_COM_XTDIR			2013-11-15 00:04:44	5 40
	0	Entry published to EasySocial ive points when Entry published to EasySocial.	0	5	COM_XT	DIR_POINTS	_EXTENSION_COM_XTDIR	2013-11-15 00:04:44	5 <mark>39</mark>
Alerts		Entry approved to						2013-11-15	3
🗟 Badges	0	EasySocial ive points when Entry approved to EasySocial.		3	COM_XT	COM_XTDIR_POINTS_EXTENSION_COM_XTDIR			5 38
Applications		Entry update to							
₽ Reports	0	EasySocial ive points when Entry	Ø	2	COM_XT	DIR_POINTS	_EXTENSION_COM_XTDIR	2013-11-15 00:04:43	37
Email Activity		update to EasySocial.							

More info: <u>http://docs.stackideas.com/developers/points/rule\_file</u>

#### Conclusion



## In this presentation we have shown how to install and configure:

- **My SobiPro Entries,** an EasySocial app and a Joomla! module, to show SobiPro entries associated with an EasySocial user profile.
- User Profile for SobiPro, a SobiPro read-only field to show EasySocial user profile in associated SobiPro entries.
- **SobiPro Activity Stream for EasySocial**, a SobiPro App to push activities to the community wall stream (including reviews).

In this way, navigational aids to provide Pages for EasySocial has been implemented. Users can be notified of directory activity, Pages can be accessed from a User Profile, and User Profiles can be accessed from directory Pages.





#### We love your feedback, it's our way to improve.

#### This presentation was created with your help.

### Please post a rating and a review at the #JED It really helps ;-) More info: XTDir - How to extend your directory

http://www.extlv.com/guides-fag/75-extensions-for-sobipro-documentation/xtdir-for-sobipro.html

Support: http://support.extly.com Community Forum Support: http://www.extly.com/forum/index.html

> Twitter @extly Facebook facebook.com/extly